

Technical data sheet TDS0118

PREMIER PLATINUM INFRARED

TRIPLE RANGE HYDROCARBON SENSOR Exd Certified versions

*** Available in EN50271 / SIL1 Certified versions ***



Non - SIL



MSHia-P/HCP

FEATURES

- ★ High resolution infrared sensor measures methane from 0 to 100% volume with a resolution of 0.01 % for 0-5% methane and 0.1% for 5-100% volume.
- ★ Combines all the features of the well-proven range of Premier hydrocarbon sensors, enabling the accurate measurement of 0-100% vol. methane with one sensor.
- ★ Offers reduced response times when compared with earlier versions.
- ★ Contains all the necessary optics, electronics and firmware to provide a linearised, temperature-compensated output for both methane and propane.
- ★ Can be configured for either methane, 0-100% or propane 0-2% volume measurements.
- ★ Choice of output format digital output (floating point and binary), direct pellistor replacement or industry standard 0.4 to 2 volts. Manual calibration option can be performed without digital commands.
- ★ User configurable using USB powered Premier Configuration Unit.
- * Analogue output is scaleable in % volume or % LEL.
- * Internal Flash memory allowing sensor firmware updates via configuration equipment.
- ★ Enhanced EMC protection.

İSweek www.isweek.cn 公司名:深圳市工采网络科技有限公司 电话:+ 86-755-83289069

DESCRIPTION

Dynament infrared sensors operate by using the NDIR principle to monitor the presence of the target gas. The sensor contains a long life tungsten filament infrared light source, an optical cavity into which gas diffuses, a dual temperature compensated pyroelectric infrared detector, an integral semiconductor temperature sensor and electronics to process the signals from the pyroelectric detector.

Two versions are available:-

3 Pin Version - Pellistor Replacement Infrared

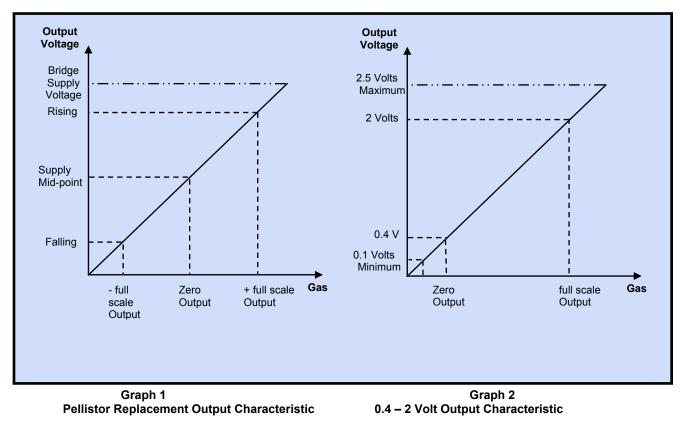
These sensors provide a pellistor style linearised, temperature-compensated output as shown in Graph 1.

They can either be supplied pre-set to customer specification or may be configured by the user by means of a configuration unit available from Dynament Ltd. The output signal can be set to rise or fall with increase in the gas level.

5 Pin Version - Multi-Purpose Range

This version of the sensor provides maximum user flexibility by providing the following output options:-

- ★ Industry Standard 0.4 to 2 volt linearised, temperature-compensated output as shown in Graph 2, or alternative voltages for zero and full-scale outputs.
- ★ Digital output for direct communications with instrument electronics.
- ★ Rising or falling output with increasing gas level for the pellistor replacement, bridge output as shown in graph 1.



İSweek www.isweek.cn 公司名:深圳市工采网络科技有限公司 电话:+ 86-755-83289069

Patent Protection

The sensor design is protected by the following Patents Great Britain GB 2 401 432 & GB 2 403 291

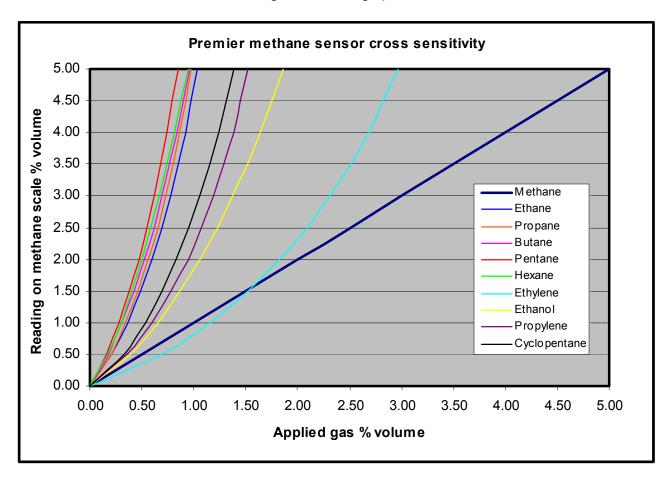
Great Britain	GB 2 401 432 & GB 2 403 291	
Europe	EP 1544603 & EP 1818667-Pending	
France	EP [FR] 1544603	
Germany	EP [DE] 1544603	
Italy	EP [I] I1544603	
Switzerland	EP [CH]1544603	
USA	7, 244, 939	
Other World Patents Pending		

İSweek www.isweek.cn 公司名:深圳市工采网络科技有限公司 电话:+ 86-755-83289069

Relative Response Characteristics

The Premier High Resolution methane sensor is calibrated to provide an output signal linearised for 0-100% volume methane during manufacture.

However, the sensor will also respond to a range of other hydrocarbon gases. The following graph shows the relative response to some of the common hydrocarbons.



These characteristics can be used as a guide to setting up the associated instrument alarm levels.

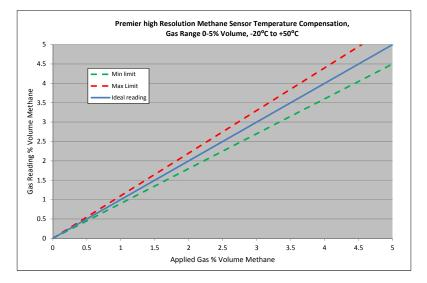
Note - Refer to data sheet TDS0050 for additional cross reference data

İSweek www.isweek.cn 公司名:深圳市工采网络科技有限公司 电话:+ 86-755-83289069

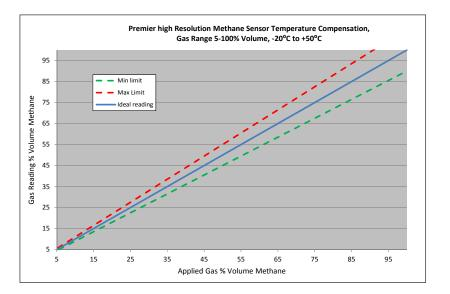
Temperature Compensation

The Premier sensor is temperature compensated over the range of -20°C to +50°C.

The output variation is \pm 0.1% volume methane or \pm 10% of the reading for the range 0 to 5% volume, whichever is greater.



For the range 5% to 100% volume the output variation is \pm 10% of the reading.

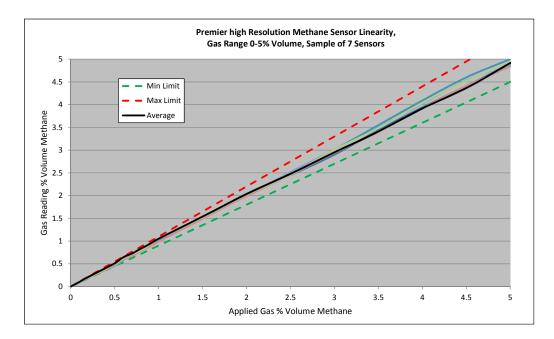


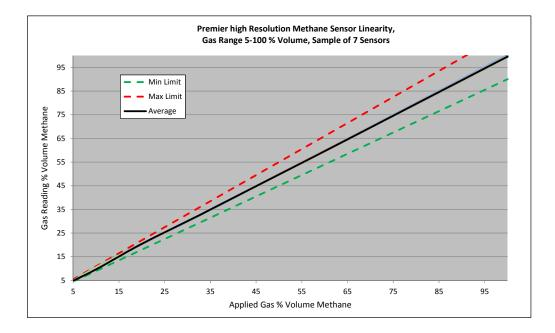
İSweek www.isweek.cn 公司名:深圳市工采网络科技有限公司 电话:+ 86-755-83289069

Linearity

The linearity at ambient temperature is \pm 10% of the applied gas, or +/-0.05% volume, whichever is greater.

The following graphs show actual test data for linearity over the ranges 0-5% volume and 5-100% volume.





İSweek www.isweek.cn 公司名:深圳市工采网络科技有限公司 电话:+ 86-755-83289069

Calibration options

Dynament recommend a maximum interval of 12 months between calibration checks. A small amount of zero drift can be accomodated by re-zeroing the gas detector against the sensor. The degree of drift that is acceptable should be determined by the user. Note that the subsequent change in gas reading will be greater than the change in zero reading.

The Hi-Res Gas sensor has three ranges in all.

- Range 1 0-5% volume methane
- Range 2 0-100% volume methane
- Range 3 0-2% volume propane

If the sensor requires either a "Zero" or "Span" adjustment, there are two methods that can be used:

1) By using the "Premier Configuration Unit"

When used in conjunction with dedicated PC software, this device uses the data communication pins on the sensor to provide a means of calibration.

2) By using the data communications pins and software written in accordance with the protocol supplied by Dynament.

Gas calibration is best carried out at 50% of the range for ranges 1, & 3 and at 100% for range 2. Other calibration levels, between 10% and 100% of the range can be used but may affect the accuracy of the readings.

If the calibration gas level is entered incorrectly for any range, there will be an error in the calibration. It is the user's responsibility to ensure that the calibration procedure is correctly applied. Checks on the correct calibration gas level that are used during span operations should be implemented within the calibration routine of the host gas detector's firmware.

Note: a zero calibration must always be carried out before a span calibration.

Sensor warm-up time

When power is first applied to the sensor, the voltage at the output pin is held at a pre-determined level. The default setting for this start-up value is the "zero gas" value. This condition is maintained for a default "warm-up" time of 45 seconds, after this time the output voltage represents the calculated gas value. Sensors can take up to 1 minute to indicate the correct gas reading.

Note: the sensor can calculate any reading from -100% FSD to +200% FSD in the first minute. The output value that is read using the communications pins is always held at -250% FSD during the "warm-up" time.

Both the voltage at the output pin during the "warm-up" time, and the duration of the "warm-up" time can be pre-programmed to alternative values at the time of ordering sensors.

Temperature transients and gas flow rates.

The Premier sensor employs a pyroelectric detector, the output from which can be disrupted by sudden changes in temperature. If there is an excessive change in the ambient temperature, gas sample temperature or flow rate, then the output signal will be momentarily frozen. Correct operation is restored when the effects of the transient have settled. Rates of change in the ambient temperature should be restricted to 2°C/minute and gas flow rates kept below 600 cc/minute.

ISweek www.isweek.cn 公司名: 深圳市工采网络科技有限公司 电话: + 86-755-83289069

Power supply considerations

The sensor power supply rise time must be less than 50 mS to ensure correct operation. Operation outside the range of 3 - 5 V dc will result in either fault indication, or the sensor will not function correctly.

Sensor over-range condition

The sensor will continue to provide an output up to a pre-determined percentage of the full scale value; at this point the reading is clamped, regardless of any further increase in detected gas level. The over-range value should be specified when ordering; choose from the following values 100%, 125%, 150% and 200% The linearity of the output is only guaranteed up to the full scale for the sensor; the over-range condition for the host instrument should therefore be determined by the user.

Sensor fault indication

The sensor constantly performs checks on the internal memory contents, the incoming supply voltage and the analogue signal values. These checks are used to ensure that the sensor is operating within its correct parameters, and that no internal faults have developed.

If a fault condition is detected:

- 1) the output will be set to 0V.
- 2) The output value that is read when using the communications pins, instead of the voltage output pin, will be set to -250% full-scale.

As mentioned in the "Sensor warm-up time" section above, the voltage at the output pin during the warm-up time can be specified when ordering sensors.

Digital interface

The digital communication pins "RX" and "TX" operate at a 2.8V logic level. When interfacing to external circuitry that uses a higher voltage level it is necessary to limit the current that can flow. The external voltage level should be 5V maximum and a 3K3 resistor should be used in series with each communication pin.

The Rx and Tx voltage limits are as follows:

RX - VIH: Input 'High' minimum voltage - 0.8 VDD = 2.24V RX - VIL: Input 'Low' maximum voltage - 0.2 VDD = 0.56V

TX - VOH: Output 'High' minimum voltage - VDD - 0.7 = 2.1 TX - VOL: Output 'Low' maximum voltage - 0.6V

Contact Dynament Ltd for details of the required protocol.

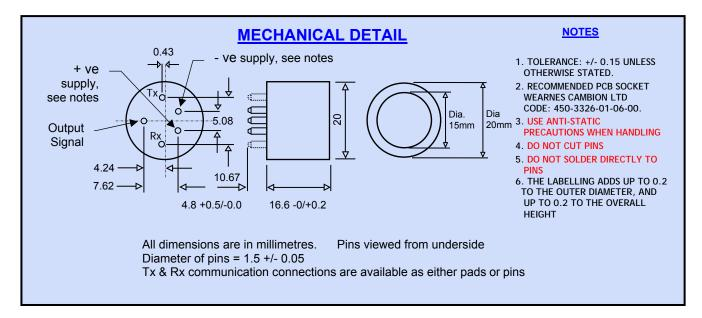
İSweek www.isweek.cn 公司名:深圳市工采网络科技有限公司 电话:+ 86-755-83289069

SPECIFICATION @ 20°C (68°F) ambient temperature				
Operating Voltage Range:	3.0 – 5.0 V d.c.			
Operating Current:	Constant current operation, current range 75 – 85mA			
Programmable Output Voltage Ranges:	Voltage Output Types – 0.1V to 2.7V d.c. Bridge Output Types – 0v to Bridge Supply Voltage			
Methane measuring range:	0-5%, 0-100% volume, or both			
Propane measuring range:	0-2% volume			
Resolution:	 0.01% for readings up to 5% volume methane 0.1% for readings from 5% up to 100% volume methane 0.01% propane for all readings Output voltage resolution 42.7 μV. 			
Linearity:	The output is linear within \pm 10% of the applied gas, or +/-0.05%, whichever is greater.			
Warm up time:	To final zero \pm 2% full-scale: 1 minute			
Accuracy:	\pm 10% of the reading @ 20°C (68°F), 1 bar pressure, applied gas.			
Pressure	\pm 5% of the calibration pressure to maintain the accuracy limits			
Methane response Time T ₅₀ :	<10s			
Methane response Time T ₉₀ :	<30s			
Propane response Time T ₅₀ :	<10s			
Propane response Time T ₉₀ :	<30s			
Zero Repeatability: Span Repeatability:	$\pm 0.05\%$ volume methane $\pm 0.1\%$ volume methane at 5% applied gas. $\pm 2\%$ volume methane at 100% applied gas.			
Long term zero drift:	\pm 0.05% volume methane per month			
Operating temperature range: -20°C to +50°C (-4°F to 122°F)				
Temperature performance over the range -20°C to +50°C(-4°F to 122°F): * May not be applicable when using gas cross-reference factors	\pm 0.1% volume or \pm 10% of reading up to 50% of full scale, \pm 15% of reading from 50% to 100% of full scale, or 2% of full scale whichever is greater over the range - 20°C to +50°C (-4°F to 122°F)			
Storage temperature range:	-20°C to +50°C (-4°F to 122°F)			
Humidity range:	0 to 95% RH non-condensing.			
Digital signal format:	8 data bits, 1 stop bit, no parity. 2.8V logic level			
Standard baud rates: User configurable parameters and functions:	38,400, 19,200, 9600, 4800 Zero output voltage Full-scale output voltage Positive or negative going output Sensor 'zero' function Sensor 'span' function Over-range value			
MTBF: > 5 years				
Weight: 15 grams				

İSweek www.isweek.cn 公司名: 深圳市工采网络科技有限公司 电话: + 86-755-83289069

CERTIFICATION DETAILS			
European ATEX Certification	Sensor types MSH-P, MSH-PS	Sensor types MSHia-P, MSHia-PS	
Approval body	SIRA		
Certificate Number	SIRA 04ATEX1357U (Ex & EN50271 / SIL1)		
Test Standards	EN60079-0:2009, EN60079-1:2007, EN60079-11:2007, EN60079-26:2007 EN 50271:2010		
Certification Codes	l M2 Ex d l Mb ll 2 G Ex d llC Gb	l M1 Ex d+ia l Ma Il 2 G Ex d IIC Gb	
Input parameters	0.8W max, 30V max. (See footnote)	Ui=6V dc, Pi=0.8W (See footnote)	
Operating temperature	-20°C to +60°C (See footnote)		
International IECEx Certification	Sensor types MSH-P, MSH-PS	Sensor types MSHia-P, MSHia-PS	
Approval body	SIRA		
Certificate Number	IECEx SIR 05.0053U		
Test Standards	IEC 60079-0:2007-10, Edition 5 IEC60079-1:2007-4, Edition 6 EN 60079-26:2006 Edition 2		
Certification Codes	Ex d I and/or Ex d IIC	Ma Ex d+ia I and/or Gb Ex d IIC	
Input parameters	0.8W max, 30V max.	Ui=6V dc, Pi=0.8W	
Operating temperature	-20°C to +60°C (See footnote)		
North American Certification	Sensor type MSH-P	Sensor type MSHia-P	
Approval body	Underwriters Laboratory Inc.	Underwriters Laboratory Inc.	
File Reference	E336365	E336365	
Test Standards	UL 60079 – 0, 4 th Edition UL 60079 - 1, 6 th Edition CAN/CSA-C22.2 No. 60079-0-1-7 CAN/CSA-C22.2 No. 60079-1 part 1, 1 st Edition	UL913 7 th , Edition UL 60079 – 0, 4 th , Edition UL 60079 – 11, 2 nd , Edition CAN/CSA-C22.2 No. 157-92	
Hazardous Locations	Class 1, Zone 1, AEx d IIC and Ex d IIC Hazardous Locations	Class I, II, III, Division 1 Class 1, Zone 0, AEx ia IIC, T4 with 60°C ambient	
Input/Entity parameters	0.8W max, 30V max.	Ui=6V dc, Pi=0.8W, Ci=4.105µF, Li=0 mH	
Input parameters are defined for certification purposes only, refer to the "Specification" table for the sensor operating voltage and temperature range.			

iSweek www.isweek.cn 公司名: 深圳市工采网络科技有限公司 电话: + 86-755-83289069



NOTE – The above pin configuration is shown for the POSITIVE version of the sensor. The NEGATIVE version has the +ve and –ve supply pin positions exchanged. See ordering details.

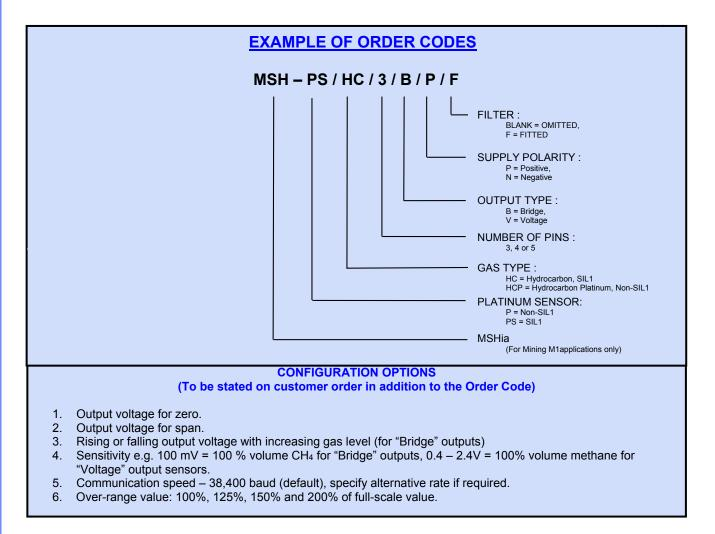
Dynament reserve the right to alter technical specifications, without prior notice, when it is appropriate to implement a technical enhancement that leads to improved performance. Should any changes be required that could affect the customer's use of the product, Dynament will endeavour to contact customers directly to inform them of the changes.

İSweek www.isweek.cn 公司名: 深圳市工采网络科技有限公司 电话: + 86-755-83289069

Ordering Details

In order to completely specify the type of sensor that is required, the customer needs to provide the following information:-

- An Order Code (see below) that specifies the sensors' basic physical and electrical characteristics.
- The sensor configuration requirements, including the required gas measurement ranges.



Pellistor Replacement - Explanation of Positive & Negative Polarity



Typical Pellistor Pinout



Premier Negative Polarity Option

Use where the DET pin of the existing pellistor is connected to the Negative of the pellistor bridge supply.



Premier Positive Polarity Option

Use where DET pin of the existing pellistor is connected to the Positive of the pellistor bridge supply. Note – On the 3 pin version of the sensor, the RX and TX connections are pads, not pins.

İSweek www.isweek.cn 公司名: 深圳市工采网络科技有限公司 电话: + 86-755-83289069

地址: 广东省深圳市南山区高新南一道中国科技开发院3号楼16层

传真:+86-755-83289052

邮箱: sales@isweek.cn